

BLUE BOOK



Market Report

SEPTEMBER 2014

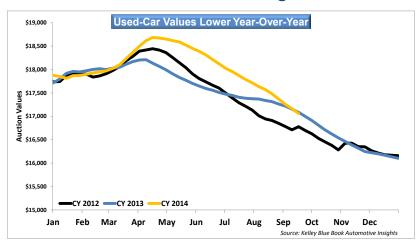
Automotive Insights from Kelley Blue Book

Kelley Blue Book Public Relations Contacts:

Chintan Talati | Sr. Director, Public Relations 949.267.4855 | chintan.talati@kbb.com Joanna Pinkham I Sr. Public Relations Manager 404.568.7135 | joanna.pinkham@kbb.com Brenna Robinson | Sr. Public Relations Manager 949.267.4781 | brenna.robinson@kbb.com

USED-CAR MARKET ANALYSIS:

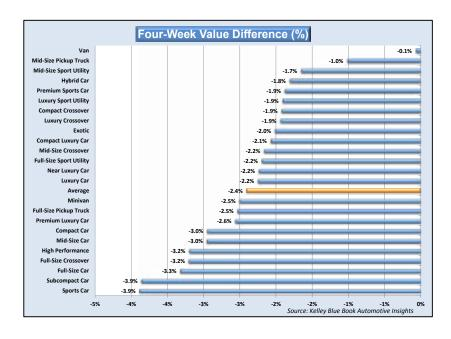
Used-Car Values to End 2014 Higher than Last Two Years



USED-CAR MARKET ANALYSIS Used-Car Values to End 2014 Higher than Last Two Years Sports Car, Subcompacts Tied for Worst-Performing Segments Full-Size Truck Values Continue Declines in Third Quarter Compact and Mid-Size SUV/Crossover Values Remain Higher Year-Over-Year Full-Size Car Values at Lowest Levels in 2014

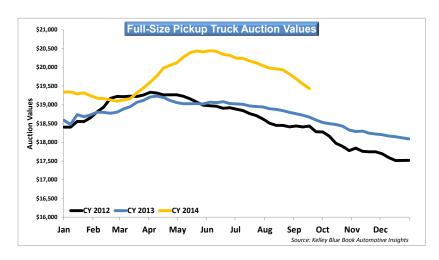
- In September, the average used-car auction value fell \$307, or roughly 2 percent.
- For the first time since March, the average used-car auction value has dropped below the average value seen in 2013. However, despite this recent dip below 2013 values, Kelley Blue Book expects values to finish the year slightly higher than both 2012 and 2013.

Sports Car, Subcompacts Tied for Worst-Performing Segments



- In September, every vehicle segment value was down, with the sports car and subcompact car segments tied for the worst-performing segments, down 3.9 percent each. Vans and mid-size pickup trucks were the two best-performing segments, down 0.1 percent and 1.0 percent, respectively.
- The average market change by segment dropped 2.4 percent for the month of September compared to August, when the average decline was just 1.7 percent.

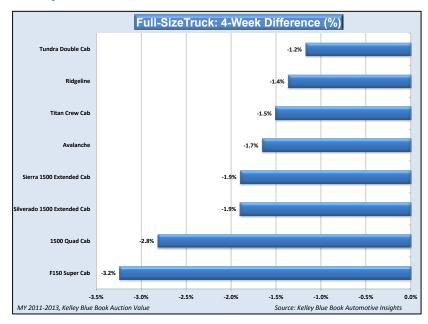
Full-Size Truck Values Continue Declines in Third Quarter



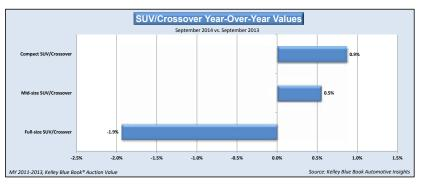
- Values for used full-size pickups continued to decline through September, ending the month 2.6 percent below August figures.
 - On a year-over-year basis, values for full-size trucks remain up 4.1 percent compared to September 2013.

"Softening construction spending may be contributing to the decrease in values for used full-size trucks, as privately owned housing authorized by building permits decreased 5.6 percent in August 2014 compared to July, and private housing construction starts fell by 14.4 percent during the same time period," said Sean Foyil, senior analyst for Kelley Blue Book.

Compact and Mid-Size SUV/Crossover Values Remain Higher Year-Over-Year

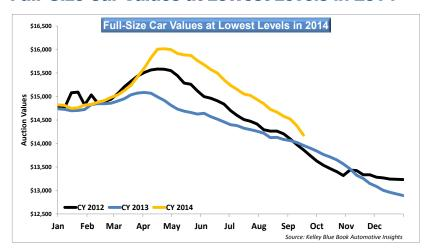


- Decreases in value were relatively consistent across the entire segment, with only a 2 percentage point difference between the lowest and highest average changes in auction value at the model level.
- The Ford F-150 was the hardest hit at 3.2 percent, likely due to the imminent launch of the all-new 2015 model.
- In September 2014, full-size SUV/crossover values dropped below where they were in 2013. The year-over-year change is down only 2 percent.
- However, the values for compact and mid-size vehicles remain strong, up 0.9 percent and 0.5 percent year-over-year, respectively.

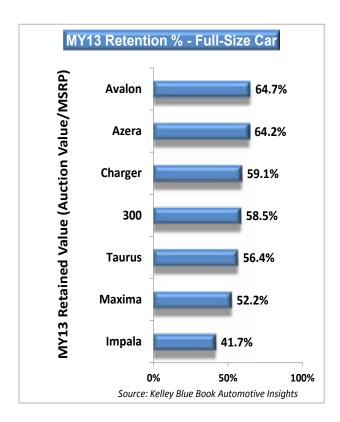


"Recent trends show consumers moving toward smaller utility vehicles, which provide both space and utility at a reasonable price," said Foyil. "As demand rises for smaller SUV/crossovers, these vehicles are holding their values far better than their larger counterparts."

Full-Size Car Values at Lowest Levels in 2014



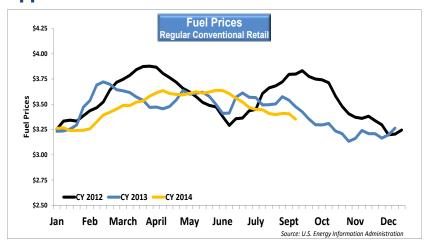
- Values for the full-size car segment dropped 3.3 percent in September, representing an average decline of \$547, and marking the lowest point for the segment thus far in 2014.
- The drop in values was fueled by the following factors:
 - The Hyundai Azera fell \$876 during the past four weeks, as demand for older model years has softened tremendously following the new 2014 packaging strategy with added features.
 - The Toyota Avalon also experienced a large monthly decline of \$807, seen mostly in the 2013 Hybrid XLE Premium and Touring
 models.



- Retention values for the 2013 Chevrolet Impala remain low at 41.7 percent within the full-size car segment. This can be attributed to the release of
 the all-new redesigned 2014 model causing attention to sway from older model years.
- The 2013 Toyota Avalon has a September retention value of 64.7 percent, ranking it No. 1 within the full-size car segment. Despite declining used-car values, the overall residual value continues to be a segment leader, thanks to Hybrid XLE Premium and Touring models.



Appendix



- Fuel prices continued to drop through September with the average price for regular fuel falling to a seven-month low of \$3.35 per gallon.
- Fuel prices are expected to continue trending downward throughout the remainder of the year.

Top Five Performing Segments:				
SEGMENT	4-Week (%)			
Van	-0.1%			
Mid-Size Pickup Truck	-1.0%			
Mid-Size Sport Utility	-1.7%			
Hybrid Car	-1.8%			
Premium Sports Car	-1.9%			
MY 2011-2013, Kelley Blue Book® Auction Value				

Bottom Five Performing Segments:				
SEGMENT	4-Week (%)			
Sports Car	-3.9%			
Subcompact Car	-3.9%			
Full-Size Car	-3.3%			
Full-Size Crossover	-3.2%			
High Performance	-3.2%			
MY 2011-2013, Kelley Blue Book ® Auction Value				

Top 10 Performing Models:			Bottom 10 Performing Models:		
MAKE	MODEL	4-Week (%)	MAKE	MODEL	4-Week (%)
Volvo	C30	1.6%	Nissan	Versa	-7.8%
Ram	Dakota Crew Cab	1.3%	Kia	Rio	-7.0%
GMC	Savana 2500 Cargo	0.8%	Volkswagen	Beetle	-6.4%
Chevrolet	Express 2500 Cargo	0.8%	Volvo	S80	-6.3%
Dodge	Nitro	0.8%	Chevrolet	Captiva Sport	-6.3%
Land Rover	LR2	0.5%	Chevrolet	Cruze	-6.1%
Ford	E350 Super Duty Passenger	0.5%	Dodge	Avenger	-5.8%
Scion	FR-S	0.3%	Ford	Focus	-5.6%
Lincoln	MKT	0.3%	Buick	Regal	-5.5%
Mercury	Grand Marquis	0.3%	Chevrolet	Sonic	-5.5%
MY 2011-2013, Kelley Blue Book Auction Value		MY 2011-2013, Kelley Blue Book Auction Value			

The statements set forth in this publication are the opinions of the authors and are subject to change without notice. This publication has been prepared for informational purposes only. Kelley Blue Book assumes no responsibility for errors or omissions.

About Kelley Blue Book (www.kbb.com)

Founded in 1926, Kelley Blue Book, The Trusted Resource*, is the only vehicle valuation and information source trusted and relied upon by both consumers and the automotive industry. Each week the company provides the most market-reflective values in the industry on its top-rated website KBB.com, including its famous Blue Book* Trade-In Values and Fair Purchase Price, which reports what others are paying for new and used cars this week. The company also provides vehicle pricing and values through various products and services available to car dealers, auto manufacturers, finance and insurance companies, and governmental agencies. Kelley Blue Book's KBB.com ranked highest in its category for brand equity by the 2014 Harris Poll EquiTrend* study and has been named Online Auto Shopping Brand of the Year for three consecutive years. Kelley Blue Book Co., Inc. is a Cox Automotive company. For more information and news from Kelley Blue Book's KBB.com, visit www.kbb.com/media/.